

# Corporate Presentation 9M16 **Results**

tmo

solution

## PT Telkom Indonesia (Persero) Tbk

Melon

1 November 2016

## Disclaimer



This document may contain forward-looking statements within the meaning of safeharbor. Actual results could differ materially from projections, estimations or expectations. These may involve risks and uncertainties, and may cause actual results and development to differ substantially from those expressed or implied in the statements. The company does not guarantee that any action, which may have been taken in reliance of this document will bring specific results as expected.



## **TELKOM Introduction**

### 9M16 Financial & Operational Results

## **Company Guidance 2016**



## **Board of Directors**



#### Telkom



CEO TELKOM GROUP ALEX J. SINAGA



Director ABDUS SOMAD ARIEF



Director INDRA UTOYO



Director DIAN RACHMAWAN



Director HARRY M. ZEN



Director HONESTI BASYIR



Director HERDI R. HARMAN

### Telkomsel



CEO Telkomsel RIRIEK ADRIANSYAH



MAS'UD KHAMID



Director HERI SUPRIADI



Director SUKARDI SILALAHI



Director EDWARD YING SIEW HENG



Director PRIYANTONO RUDITO



Director ALISTAIR D JOHNSTON



Director NG SOO KEE



## **TELKOM Introduction**

### **9M16 Financial & Operational Results**

## **Company Guidance 2016**



# **9M16 Performance Highlights**



**Telkom Indonesia** continued strong momentum in 9M16 by posting triple double-digit growth in **Revenue**, **EBITDA**, and **Net Income** of **13.8%**, **20.0%**, and **27.6%** YoY respectively.

**Data, Internet & IT Services** sharply increased by **37.2%** YoY. This segment contributed **37.7%** to total revenue.

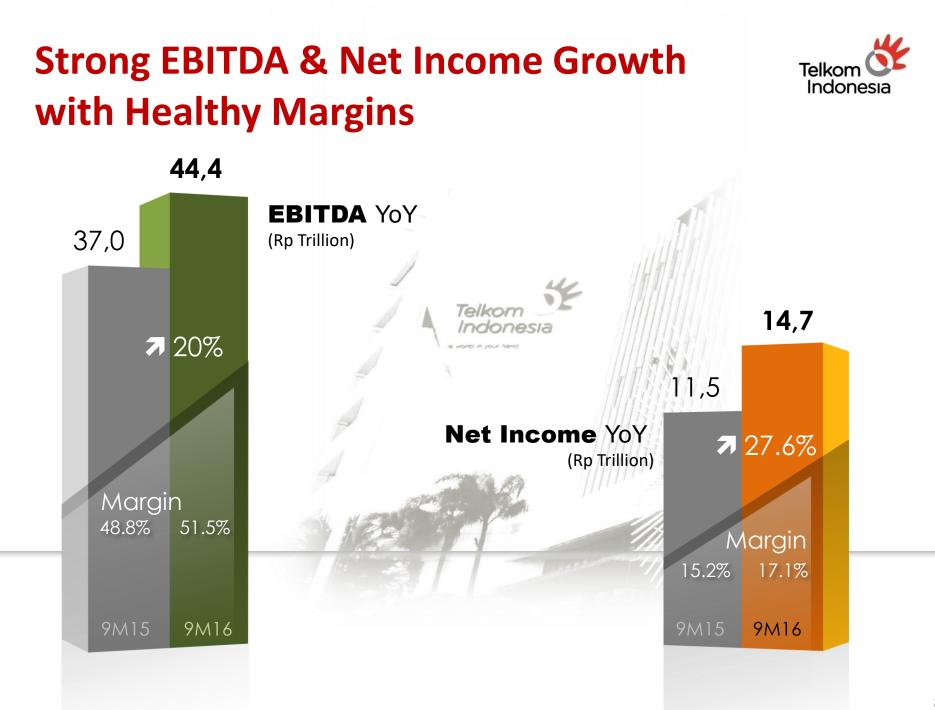
**Expenses** grew moderately by **8.0%** with manageable O&M charges.

**Telkomsel** delivered another triple double-digit growth in **Revenue**, **EBITDA**, and **Net Income** of **14.4%**, **18.9%**, and **27.3%** YoY respectively.

**Telkomsel** installed **20,808** new BTSs, of which around **90%** are 3G/4G BTS to enhance mobile broadband experience.

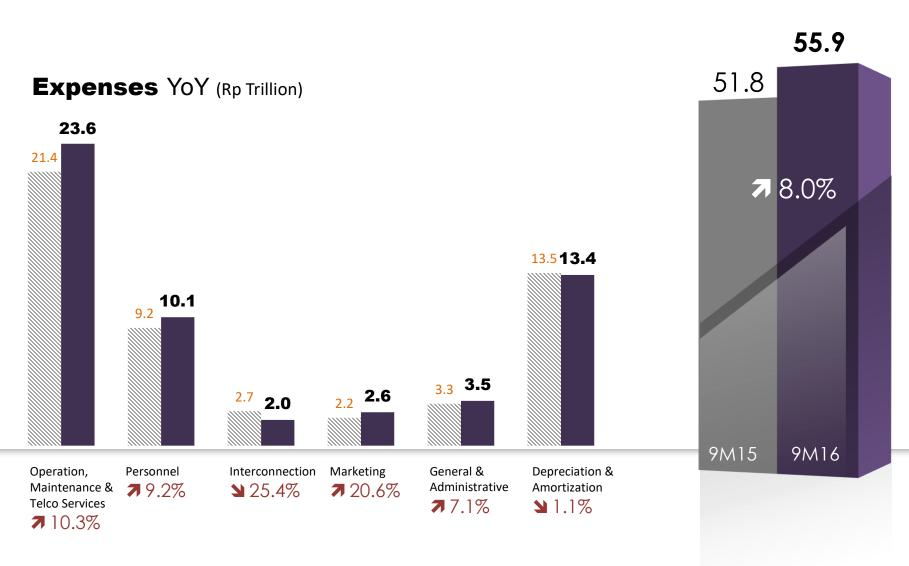
#### **Strong Revenue Growth, Driven by** Telkom Indonesia **Data Business** 86,2 **Revenue** YoY (Rp Trillion) 75,8 40.4 38.6 ▶13.8% 32.5 23.7 5.9 5.7 4.6 4.1 3.4 3.0 9M15 9M16 Network & **Cellular Voice** Data, Internet Fixed Line Interconnection and SMS & IT Services Voice Other Telco ▶ 10.5% 7 4.6% **7** 37.2% ▶ 3.5% Services 79.8%





# **Moderate Growth in Expenses**





🚿 9M15 🔳 9M16

# **Excellent Operational Results**



## **Telkomsel Operational**

- Total customers: 163.7mn, increased 10.2% YoY.
- 3G/4G-capable device users: 76.4 mn (+37.3% YoY). 11.9 mn has enjoyed 4G.
- Mobile data payload jumped 84.7% YoY to 631,269 TB.
- Added 20,808 new BTS (90% 3G/4G).
  Total BTS 124,097 (59% 3G/4G).

## **TELKOM** Operational

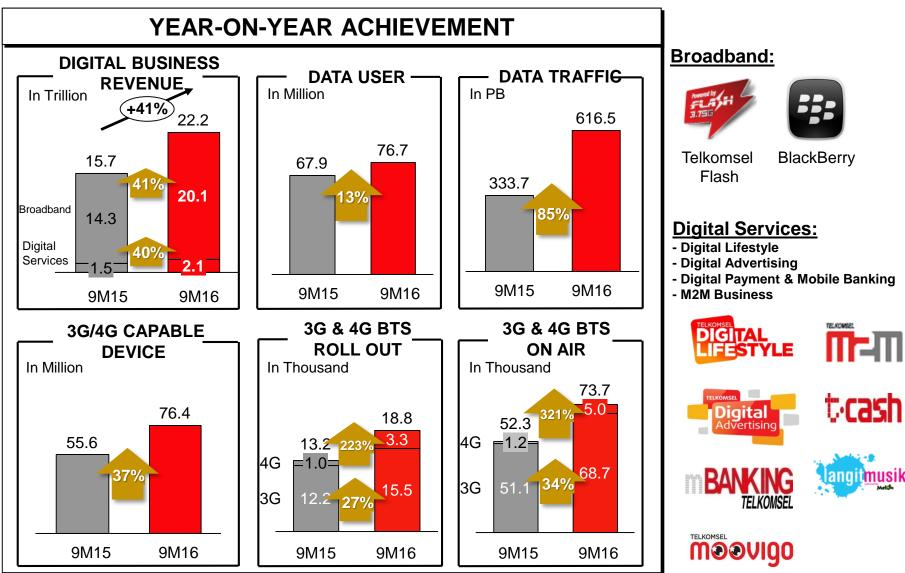
- IndiHome subs reached 1,524K in 9M16, increased 124.8% YoY
- Fixed broadband users (incl. non-IndiHome) increased 15.4% YoY to 4.3 Million





## **Telkomsel : Continue to Focus on Digital Business**

Engine of growth and accounted for 35% of Total Revenues



Telkom 💟 Indonesia

# **Strong Enterprise & Wholesale Business**



### Enterprise Business Services

Delivers fixed line services to corporate, SMEs, and government

**1,399** Corporate Customers

**636** Government institution

190,850

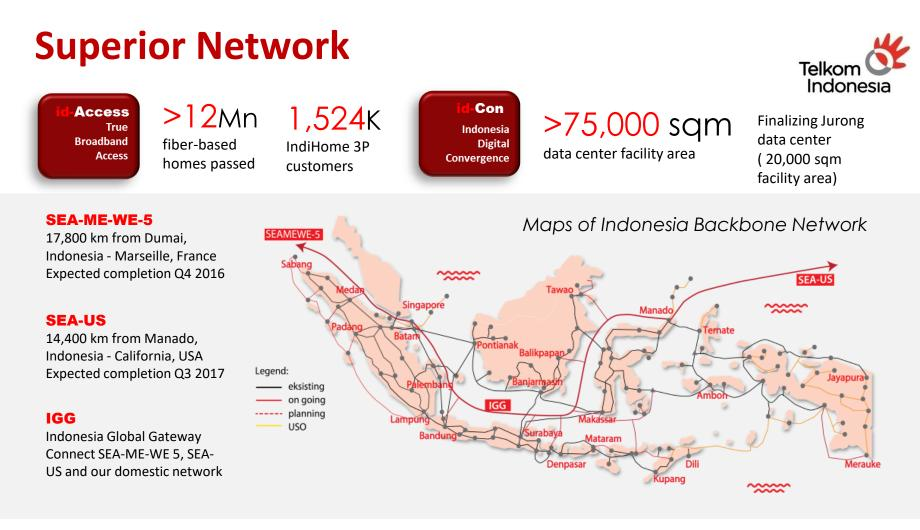
SME Customers

64% National market share (Traffic) total bandwidth in service (integrated IT Solutions) Supporting Smart City Initiatives Implementation of IT-based public services system

**211** Cities Smart City System by TELKOM including Surabaya, Bandung & Bogor

### Wholesale Business

To serve other licensed operators in Indonesia



**id-Ring** Nationwide Broadband Backbone >83,000 km existing nationwide fiberbased backbone network

>48,000 km additional fiber-based backbone in 2016 - 2018 **TELKOM** Satellites

#### Telkom-3S

- replacing Telkom-2
- 42 active trp, 24 std Cband trp, 8 extended Cband trp & 10 Ku-band trp.
- expected launch Q1/2017

#### Telkom-4

- replacing Telkom-1
- 48 std C-band trp, 12 extended C-band trp
- expected launch Q3/2018

# **Major Development in 3Q16**



#### Change in Board of Directors

On September 9, 2016, Mr. Muhammad Awaluddin was appointed as President Director of PT Angkasa Pura II (Persero).

#### Application Service License in Myanmar

Telin Myanmar awarded license for ISP, private line voice/data services and value added services.

#### **Melon Indonesia**

Telkom acquired 49% stake in Melon Indonesia from SK Planet. Melon has > 5 Million song catalogues to enrich digital contents.









## **TELKOM in Introduction**

### 9M16 Operational & Financial Results

## **Company Guidance 2016**



## 2016 Guidance



#### Revenue Growth

To grow better than market rate in FY16 by continued effort in growing digital business

#### EBITDA & Net Income Margins

To slightly decline in line with continued broadband infrastructure development and revenue shift towards digital business

#### CAPEX

Around 25% of revenue with focus on broadband infrastructure

#### MAIN PROGRAM

#### Telkomsel

Leading Mobile Digital Business



Drive Digital Home & Enterprise International Expansion

Smart International Business Growth



## **Thank You**

#### PT Telkom Indonesia (Persero) Tbk

October 2016

